

ENFIELD

ROYAL



ROTAL ENFIELD

850

0





A SHOT OF FUN A SHOT OF STYLE A SHOT OF TOROUE

All the intense flavours of pure motorcycling — packed into a fun, stylish new machine.





FILD

ANEW GEOMETRY FOR A NEW GEOGRAPHY

The Hunter's rider-first ergonomics, revised rake angle and low centre of gravity have been designed to let you effortlessly manoeuvre the streets of the world's coolest neighbourhoods. An intuitive throttle


response guarantees unprecedented agility with every flick of the wrist.



<section-header>

UNTER

of super manoeuvrable wheels, a hip retro-metro aesthetic and a **350cc J**-engine that packs extra muscle for every hustle.



AGILITY

At the heart of the Hunter beats a fuel-injected, long-stroke **350cc J-engine that delivers a smoother ride, higher RPM and** dollops of torque. Paired with a steady downtube spine frame and grounded suspension, the Hunter 350 gives the right amount of power and precision, whether you're revving up the city streets or gunning down the motorway.

A shoutout to the analogue era but perfectly in sync for modern-day riding, the Hunter features a retro-style speedometer along with a digital LCD screen that tells you everything you need to know and is also compatible with the Royal Enfield Tripper Navigation System.



The Hunter 350 is the only Royal Enfield in production to feature super manoeuvrable 431.8mm (17") front and rear tyres, and striking cast alloy wheels. The tubeless tyres let you ride uninterrupted for as long as you want, minus the puncture paranoia.





ANALOG SWITCH CUBES \\\\\

(\$)

The Hunter's retro-inspired rotary switch cubes make powering up and taking off a tactile, hands-on experience designed to wake you up.



INTUITIVE ERGONOMICS

No matter who is on the seat, the Hunter's 790mm seat height, wide contours and excellent standover ergonomics make for easy handling and a comfortable riding experience, even while navigating stop-and-go traffic.




DUAL CHANNEL ABS

Built for unpredictable urban environments, the anti-lock braking system with 300mm front and 270mm rear discs bring you safely to a stop at even the shortest of distances, keeping you firmly in control.

AL ENFIELD

ON-THE-GO CHARGING Market Market

online while you are on the prowl.



HUNTER VS. THE HERD





DAPPER WHITE

DAPPER ORANGE (NEW)



DAPPER GR EY




DAPPER GREEN (NEW)

HUNTER VS. THE HERD







REBEL BLACK

REBEL B LUE



REBEL RED

FACTORY BLACK

SPECIFICATIONS

ENGINE/DRIVETRAIN

Capacity	349	349
Туре	Single cylinder, 4-stroke	Single cylinder, 4-stroke
Fuel supply	Electronic fuel injection	Electronic fuel injection
Cam drive	SOHC	SOHC
Cooling	Air-oil cooled	Air-oil cooled
Bore (mm)	75	75
Stroke (mm)	85.8	85.8
Compression ratio	9.5:1	9.5:1
Valves	2	2
Power (BHP)	20.2*	20.2*
Max power RPM	6100*	6100*
Torque (nm)	27*	27*
Max torque RPM		4000*
Max speed	114 km/h	114 km/h
Max RPM	7000*	7000*
Fuel economy (kmpl)	36.2*	36.2*
Clutch type	Wet multiplate	Wet multiplate
Gears	5	5
Primary drive ratio	2.313	2.313
lst gear ratio	2.615	2.615
2nd gear ratio	1.706	1.706
3rd gear ratio	1.3	1.3
4th gear ratio	1.04	1.04
5th gear ratio	0.875	0.875
6th gear ratio		
Final drive ratio	2.8	2.8
CSystem voltage (V) Battery rating (Ah)	12V 8.0Ah	12V 8.0Ah
CHASSIS		
Mass - wet (kg)	181	178
Mass - dry (kg) (Wet mass - fuel/battery)	-	-
Payload (kg)	179	182
GVW (kg)	360	360
Fuel capacity (L)	13	13
Seat height	790	790
Ground clearance (at static sag)	150.5	150.5
Rake/head angle (deg)	25 @ Full droop	25 @ full droop
Trail (mm)	96.4 @ Full droop	96.4 @ full droop
Steering lock (deg)	43	43
Wheelbase (mm)	1370	1370
Tyre (Front)	Alloy wheel- 110/70-431.8mm (17") 100/80 - 431.8mm (17") - 52P (Tube Type)	Spoke wheel -54P (tubless tyre)
Tyre (Rear)	Alloy wheel - 140/70 - 431.8mm (17") - 66P (Tubeless type)	Spoke Wheel - 120/80 - 431.8mm (17") - 61P (Tube Type
Frame	Twin downtube spine frame	Twin downtube spine frame
Suspension (Front)	Telescopic, 41mm forks	Telescopic, 41mm forks
Travel - (Front) (mm)	130	130
Suspension (Rear)	Twin tube emulsion shock	Twin tube emulsion
	absorbers with 6-step	shock absorbers with
	adjustable preload	6-step adjustable preload
Travel - (Rear) (mm)	IO2	l02
Brakes (Front)		
	3UU mm tixed disc with	JUU IIIIII TIXEO DISC WITT
	300 mm fixed disc with twin piston floating caliper	300 mm fixed disc with twin piston floating caliper
Brakes (Rear)	twin piston floating caliper 270 mm disc, single piston	twin piston floating caliper 153 mm drum

METRO HUNTER

RETRO HUNTER

349
Single cylinder, 4-stroke
Electronic fuel injection
SOHC
Air-oil cooled
75
85.8
9.5:1
2
20.2*
6100*
27*
4000*
114 km/h
7000*
36.2*
Wet multiplate
5
2.313
2.615
1.706
1.3
1.04





GENUINE MOTORCYCLE ACCESSORIES

UNTER

INTERN

Our core philosophy of making simple, fun, accessible motorcycles has made our machines a canvas for personalisation and customisation for years, giving Royal Enfield riders a way to express themselves and their individuality through their motorcycles.



ORCYCLING////



On all things Royal Enfield, reach us at support@royalenfield.com

f ROYAL ENFIELD **a** @ROYALENFIELD **b** @ROYALENFIELD